2018 - FLUID HANDLING AND MANAGEMENT CATALOGUE

HEAD OFFICE

JOHANNESBURG RANDBURG
TIME ACCESS AND AUTOMOTIVE SYSTEMS,
23 STEVENS ROAD, BLAIRGOWRIE,
RANDBURG,
South Africa

Tel: +27(0)11 326 4146
Fax: +27(0)11 781 4392
adriang@lantic.net
www.t-a-s.co.za
www.timeandautomotive.co.za

NOTES

 <u> </u>

For your convenience, and to minimise incorrect use, injury or costly repairs, we have denoted proper use with symbols throughout this catalogue. These symbols will assist you to easily identify the products that you require to suit your application.

They include:



Air



Water



Oil



Grease



Chemicals - Please contact your sales consultant for details



Petrol



Diesel



Biofuel



Illuminating Paraffin

USABLE VISCOSITY CHART FOR TEMPERATURE

units: cSt = mm/s²

= Viscomat 70 Viscomat 90 Viscomat DC 60/2



= Viscomat 200/2 Viscomat 230/3 Viscomat 350/2 Viscomat DC 60/1 Viscomat DC 120/

	Viscomat DC 60/2					Viscomat 350/2 Viscomat DC 60/1 Viscomat DC 120/1						
Type of Oil	-15°C	-10°C	-5°C	0°C	5°C	10°C	15°C	20°C	25°C	30°C	35°C	40°C
60 Spindle oil	380	220	130	87	60	40	30	22	17	13		_
90 Refrigerator oil	430	270	280	122	90	65	48	36	28	23		•
150 Refrigerator oil	900	550	330	240	160	110	80	60	46	36		_
90 Turbine oil	1100	700	440	290	200	140	100	75	63	40		•
150 Spindle oil	2000	1000	600	360	230	150	100	75	55	46		•
SAE - 10 W	1150	700	460	300	220	150	110	85	65	36		•
ISO 32 aut. Machines oil	1800	1000	600	400	260	180	125	90	70	53		•
120 Machines oil	3000	1600	1000	620	400	265	180	130	95	75		•
300 Refrigerator oil	3300	1800	1000	700	420	280	190	130	95	75		•
140 Turbine oil	3500	2000	1200	750	500	320	240	170	120	95		•
SAE - 20	3500	2000	1200	800	530	370	260	190	140	105		•
160 Machine oil	4300	2500	1400	900	600	400	285	190	140	105		•
ISO 68 Lubricant	5000	2800	1700	1100	650	40	300	210	150	130		•
180 Turbine oil	5000	3000	1800	1050	700	460	320	220	160	120		•
200 Turbine oil	6500	3800	2200	1300	800	550	360	260	180	135		•
SAE - 80 Gear oil	7000	4000	2400	1400	900	600	400	280	200	150		•
SAE - 30	9000	5000	3000	1800	1150	750	500	340	240	180		•
ISO - 100	11000	5500	3200	2000	1200	800	500	350	250	180		•
SAE - 40		8000	4500	2700	1600	1050	720	500	340	250		•
ISO - 150	18000	10000	5500	3200	2000	1250	800	550	380	280		•
SAE - 90 Gear oil			7000	4200	2500	1800	1000	700	480	340		•
SAE - 50			8000	5000	3000	1800	1200	800	530	380		•
ISO - 220			10000	5500	3200	2200	1300	900	600	420		•
SAE - 60				9000	5500	3400	2000	1350	900	650		•
ISO - 320			17000	9500	5500	3300	2100	1400	900	650		•
SAE - 140 Gear oil				10000	6000	3800	2300	1400	1000	700		
ISO - 460				14000	8000	4800	3000	1900	1100	900	620	460
ISO - 680					14000	8000	5000	3000	2100	1400	950	680
ISO - 1000						14000	8000	5000	3100	2100	1500	1000
ISO - 1500							14000	8000	5000	3100	2200	1500

The values in the table are only for reference purpose for this product and do not guarantee the viscosity of each oil.

CONTENTS

NOZZLES Manual Automatic	
	•
FLOW METERS Mechanical	
Electronic	
Bulk flow measurement	
Flow meter accessories	14
PUMPS	
Pneumatic	15,16
Diaphragm	
Hand	
Electrical	•
Pumps accessories	
·	
HOSE REELS	
Hose Reels	27,28
Hoses	29
DRAINERS	
Gravity	20
Suction	
Suction	21
DISPENSERS	
Self Service	32
Manual & Air	33
CVCTERAC	
SYSTEMS	
Fluid Management Systems	34,35
LIQUIP EQUIPMENT	
Liquip Terminal Equipment	36,37
Liquip Tanker Equipment	
NOTES	
Notes	40,41,42

NOZZLES

MANUAL • AUTOMATIC

Intended application is key when deciding which nozzles to select. Additional factors such as type of fluid, its temperature and expected flow rate will also determine the nozzle type. There are various types and brands to suit different specification requirements and budgets such as heavy duty nozzles, automatic shut off nozzles, manual refuelling nozzles, high-flow versions appropriate for aviation purposes, amongst others.

We also supply nozzle meters, hoses, hose reels, dispensing units and pumps to complement the nozzles.

Our expert team will assist you in finding the right nozzles for your purpose.

Piusi Aluminium Manual Nozzle

- Cast aluminium body. BSPF swivelinlet
- Can be used with gravity feed tanks or electric pumps
- Integral hook for tidy storage when not in use
- Max. Pressure 3.5bar
- Available with 1" swivel brass hose tail

Description	Specification
1" Nozzle c/w swivel	Flow rate 120L/min
1" Nozzle c/w swivel & plastic shroud	Flow rate 150L/min



Piusi Plastic Manual Nozzle without Latch

- Plastic body. 3/4" BSPF swivel inlet
- Integral hook for tidy storage when not in use
- Max. Pressure 3.5bar max
- Available with 1" swivel brass hose tail

Description	Specification
3/4" Plastic nozzle c/w swivel	Flow rate 80L/min
¾" Plastic nozzle c/w hosetail	Flow rate 80L/min

Aluminium Heavy Duty 11/2" Nozzle

- Cast aluminium body
- Ideal for refuelling very large vehicles & heavy plant equipment
- For use with gravity or electric pumps
- Complete with 1½" BSPF swivel inlet
- Max. pressure 87psi (6bar), max. flow 280L/min.
- Manual or automatic shutoff options available

Description	Specification
PSA120-40MM	Automatic 40mm nozzle
PS1250-MAN	Manual 40mm nozzle
1 SIZSO-IVIAIV	Walldal 40HHI 110221C





الم الم



Piusi Easy Oil Delivery Nozzle c/w Optional Meter

- Supplied with flexible or rigid spout c/w anti drip tip
- ½"BSPF swivel inlet
- Max. Pressure 1015psi (70bar)
- · Ergonomic handle grip & trigger
- Balanced valve with suction filter
- Option K400 flow meter attached
- Accuracy +0.5%. Not approved for resale

Automatic Filling Nozzles

- Automatically shuts-off the flow of fuel when vehicle tank is full
- 3 position stay open latch. Disable function variant available
- Option sizes & flow rates
- BSPF swivel inlet
- Max. pressure 50psi (3.5bar)
- For use with electric pumps only

Description	Specification
A60 Nozzle c/w swivel	3/4" 60L/min Unleaded only
A80 Nozzlec/w swivel	1"80L/min
A120 Nozzle c/w swivel	1" 120L/min





K500 Digital Preset Hose End Meter

- Presettable dispensing of motor oil max viscosity 2000cst
- Supplied with rigid spout & anti drip tip. ½" BSPF swivel inlet
- Changeable unit of measure. 6 digit non resettable totaliser
- Flow rate 1 30L/min. Battery operated, 4 AA batteries supplied
- Max. pressure 70bar
- LCD display, 4 digits, digits 11.5mm high
- Accuracy ±0.5%. Not approved for resale

34" HD Oil/Diesel Delivery Nozzles

- Supplied with Flex or rigid spouts fitted with non-drip tips
- Flowrates up to 85Lmin
- Pressure rating of 100bar
- ¾" swivel entry
- Viton seals



1	Description	Specification
	RM33151	¾"HD 80L/min handle, flexible spout
	RM33152	¾"HD 80L/min handle, rigid spout
	RM37776	¾"HD 70L/min handle, flexible spout



FLOW METERS

MECHANICAL • ELECTRONIC • BULK • TURBINE

The basis of good flow meter selection is a clear understanding of the requirements of the particular application. Evaluate the nature of the fluid, air, or gas and ask these key questions before selecting a flowmeter:

- What is the fluid being measured by the flow meter (air, water, gas etc.)?
- · Do you require rate measurement (I/hr) and/or totals (volume measurement) from the flow meter?
- If the liquid is not water, what viscosity is the liquid? (refer to viscosity chart opposite contents)
- Is the fluid clean?
- What is the minimum and maximum flow rate for the flow meter?
- What is the minimum and maximum process pressure?
- What is the minimum and maximum process temperature?
- Is the fluid chemically compatible with the flow meter parts?
- If this is a process application, what is the size of the pipe?

If you are uncertain about your requirements, please contact us for assistance and information about selecting the correct flow meters and proper usage.

Fillrite 1" Flow Meter

- Robust nutating disc flow meter shows up to 999 litres
- 20 75L/min. 1" BSPF ports & inlet strainer 250 micron
- Max. pressure 3.5bar (gravity flow)
- Accuracy of ±1% with adjustable calibration
- Aluminium housing & cover
- 3 digit register. 6 digit non resettable totaliser
- Front face can be rotated in 90° increments
- Option 10:1 pulser, fitted to meter on request
- Not approved for resale

Description	Specification
806 Three digit meter	1" flow75L/min
Option - 0.1 Pulse	As above





Fillrite 11/2" Flow Meter & High Capacity

- Robust nutating disc flow meter shows up to 9999 litres
- 25 150L/min. 1½"BSPF ports
- Max. pressure 3.5bar (gravity flow)
- Accuracy of ±2% with adjustable calibration
- Aluminium housing & cover. Satin coated version available
- 4 digit register. 7 digit non resettable totaliser
- Front face can be rotated in 90 degree increments
- Option inlet strainer & 0:1 pulser, fitted to meter on request
- Not approved for resale

1	Description	Specification
	901 Four digit meter	1½" flow 140L/min
	Option - 0.1 Pulse	As above



Proflow OGM PD Flow Meter

- Suitable with Petrol, Diesel, IP or Biodiesel compatible chemicals
- Robust oval gear flow meter with litre registration
- 25mm to 50mm BSPF ports
- Low pressure drop
- Max. pressure 1 & 1½"= 34bar, 2" = 18bar
- Aluminium housing & cover, resin rotors
- 6 digit non resettable register. 4 digit resettable totaliser
- Front face can be rotated in 90° increments
- A line strainer must be use to protect the meter

Description	Specification	
OGM 1" Aluminium	120L/min	
OGM 1½" Aluminium	250L/min	
OGM 2" Cast Iron	300L/min Flanged version	,

Piusi 1" Flow Meter K33/K44

- Not suitable for petrol, dry solvents and gravity feed
- Robust nutating disc flow meter shows up to 999 litres
- Option Four digit counterversion
- 20 120L/min. 1" BSPF ports. Ideal for pumped systems
- Max. pressure 10bar
- Accuracy of ±1% with adjustable calibration
- Aluminium housing & cover
- 3 digit register (4 digit available) 6 digit non resettable totaliser
- Front face can be rotated in 90° increments
- Available 10:1 pulser fitted to 4 digit version only
- Use Piusi line strainer to protect meter
- Not approved for resale









Description	Specification	
K33 three digit	1" flow 120L/min	
K44 four digit	As above	
K44 pulse 0.1 ppl	As above	,

Piusi 1" ATEX flow Meter K33

- 3 Digit partial indicator (max 999 litres) total 6 digits
- ATEX APPROVED for petrol, paraffin and diesel
- Flow rates 20 120L/min
- Accuracy ±1%
- Repeatability ±0.3%
- Operating pressure 3.5 bar
- Burst pressure 28 bar
- On site calibratable, easy to install inline flex or rigid piping and onpumps

Description	Specification
F000570020	3 digit 25mm Mechanical K33- ATEX







Piusi Mechanical Oil Gear Flow Meter

- Robust oval gear type meter max visc. SAE 40
- 1/2" NPT process connections 30L/min
- Max. pressure 70bar
- Accuracy ±1%, max temp 60°C
- Aluminium construction, Acetic resin rotors
- Option inlet strainer and nozzle & anti drip flex/rigid spout



Piusi Oval Gear Flow Meter

- Can be used with antifreeze
- Robust oval gear type meter shows up to 99999 litres
- Supplied c/w BSPF inlet & outlet flanges
- Max. pressure range dependant on model
- Accuracy ±0.5%, max temp 60°C
- Aluminium construction, Acetic resin rotors
- Electronic display with 5 digit register. 8 digit totaliser
- Powered by 2 x AAA batteries
- Option inlet strainer
- Not approved for resale





Description	Specification
K600/3 Oil	¾" flow 6-60L/min70bar
K600/3 Diesel	1" flow 10-100L/min 30bar
K600/4	1½" flow 15-150L/min 20bar

Piusi Oval Gear Flow Meter

- Can be used with antifreeze
- Robust oval gear type meter shows up to 99999 litres
- BSPF process connections
- Max. pressure 70bar
- Accuracy ±0.5%, max temp 60°C
- Aluminium construction, Acetic resin rotors
- Electronic display with 5 digit register. 8 digit totaliser
- Powered by 2 x AAA batteries
- Option inlet strainer
- Not approved for resale

Description	Specification	
K400 Oil	½" flow 1-30L/min	
K400 Windscreen	½" flow 1-30L/min	







Piusi Oval Gear Flow Meter

- Can be used with antifreeze
- Robust oval gear type meter shows up to 9999 litres
- BSPF process connections
- Max. pressure 550bar
- Accuracy ±0.5%, max temp 60°C
- Aluminium construction, Acetic resin rotors
- Electronic display with 4 digit register. 6 digit totaliser
- Powered by 2 x AAA batteries
- Option inlet strainer

Description	Specification
K200 Meter c/w display	1/8" flow 0.1-2.5L/min
Grease Meter	1/8" flow - 550bar

ECHANICAL ELECTRONIC

Raasm 1/2" Oval Gear Digital Meters

- Can be used with antifreeze
- Flow rates 40L/min
- Accuracy 0.3% to 0.5%
- Repeatability ±0.3%
- Operating pressure 70 bar
- Burst pressure 200 bar
- On site calibratable, easy to install inline flex or rigid piping and on pumps

Description	Specification
37780	½" BSP Digital meter 35L/min oils ,diesel
37785	$\frac{1}{2}$ " BSP"Digital meter 40L/min for antifreeze



Piusi 1" Electronic Turbine Meter

- 5 120L/min. 1"BSP ports
- Max. pressure 20bar
- Accuracy ±1%. Polypropylene housing
- Battery powered LCD display 5 fig resettable total.
- Designed to fit inline with the delivery hose or pipework
- Turbine flowmeter. Weight 400g
- Option inlet strainer

1	Description	Specification
	K24	1" flow 120L/min





Piusi 1" K24 Electronic ATEX turbine meter Aluminium body





- Specify when ordering required for petrol, paraffin and diesel
- Screen can be adjusted for various positions for easy reading
- Flow rates 20 120L/min
- Accuracy ±1%
- Repeatability ±0.2%
- Operating pressure 10 bar
- Burst pressure 30 bar
- Calibratable
- Available in pulser version

Description	Specification
F00408U10	K24 1" M/F Thread for Diesel, Petrol, Paraffin
F00408100	K24 1" M/F Thread for Diesel
F00408200	K24 1" M/F Pulser Version 96 pulses/ltr



Tokico Double Case PD Industrial Flow Meters

- Robust Roots Positive Displacement mechanical design
- Low pressure loss, long service life
- Calibrated using gears to 0.5%, Option calibrator available
- Materials: aluminium & cast iron
- Max pressure 10bar, JIS flange
- Max temperature 100°C Option high temperature
- Sizes range from 1" to 16"
- Option accessories inc. valves, air elimination & counters, Setstop counter, ticket printer, pulse output
- A line strainer must be used to protect the meter



Bi Bi

Description	Specification
FGB 20 - ¾"	20L/min intermittent. Max
FGB 25 - 1"	50L/min intermittent. Max
FRO 40 Flanged - 1½"	130L/min intermittent. Max
FRO 50 Flanged - 2"	300L/min intermittent. Max
FRO 80 Flanged - 3"	750L/min intermittent. Max
FRA 100 Flanged - 4"	833L/min intermittent. Max
FRA 150 Flanged - 6"	2000L/min intermittent. Max
Meters sized to 16"	

Proflow Truck PD Flow Meters



- Low pressure loss, long service life
- Calibrator adjustable to 0.25% custody accuracy
- Materials: cast iron, aluminium
- Max pressure 10bar (PTM-100 = 5bar)
- Max temperature 80°C
- Sizes range from 50mm to 100mm
- Wide range of accessories inc. valves, air elimination & counters, Setstop counter, ticket printer, pulse output

Description	Specification	
PTM-50	38-380L/min	
PTM-80	75-750L/min	
PTM-100	150-1500L/min	,

Proflow Bulk PD Flow Meters



- Robust positive displacement mechanical design
- Low pressure loss, long service life
- Calibrator adjustable to 0.25% custody accuracy
- Materials: aluminium, S/S & cast iron
- Max pressure 10bar (LPG 19bar)
- Max temperature 80°C
- Sizes range from 40mm to 150mm
- Wide range of accessories inc. valves, air elimination & counters, Setstop counter, ticket printer, pulse output

Description	Specification
PBM - 40 (40mm)	25 - 250L/min
PBM - 50 (50mm)	55 - 550L/min
PBM - 80 (80mm)	75 - 750L/min
PBM - 100 (100mm)	130 - 1300L/min
PBM - 150 (150mm)	300 - 3000L/min









ACCESSORIES

Piusi Meter & Pump Strainer

- Designed to connect to Piusi meters and pump flange
- Inlet & outlet 90°, bolt on type
- Aluminium body with 250 micron stainless steel strainer mesh

Description	Specification	
895 line strainer	1" flow 120L/min	





00000

Large Numeral Counter (LNC)

- Mechanical counter to suit Proflow PD flow meters totalises meter total volume accurately to custody standards
- Five Large numeral resettable display, 8 digit non reset total
- Max speed of 250RPM of the right hand wheel
- Aluminium body and Acetal resin components
- Litre or Dekalitre bezel
- Option Pulse output on RHWheel 10 to 100 resolution

Description	Specification	
7887 LNC	5 digit	
Bezel – Litre		
Bezel – Dekalitres		

Ticket Printer (with Cover)

- Mechanical Ticket Printer to suit Proflow LNC
- Generates a imprinted record of flow transaction
- Accumulative Total or Resettable
- Max speed of 250RPM of the right hand wheel
- · Aluminium body and wheels



Set Stop Counter

- Mechanical counter to suit Prolfow PD flow LNC's
- Five Large numeral resetable display
- Max speed of 250RPM of the right hand wheel
- Aluminium body and Acetal resin components
- Two stage valve closure via mechanical link
- Option pump start switch SPDT





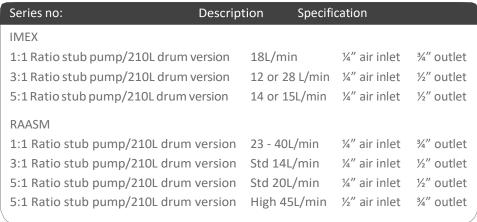
PUMPS

PNEUMATIC • HAND •BULK •ELECTRICAL



	5	6 (6)
Series no:	Description	Specification
500 Series	1:1 ratio, 35L/min	Low & medium viscosity liquids, hydraulic fluid, gas oil, antifreeze, waste oil, for distances <15m
600 Series	1:1 ratio, 23L/min	Low & medium viscosity liquids, hydraulic fluid, gas oil, antifreeze, waste oil, for distances $<$ 15m
650 Series	1:1 ratio, 40L/min	Low & medium viscosity liquids, hydraulic fluid, gas oil, waste oil, for distances $<$ 15m
600 Series	1:1 ratio, 30L/min	Suitable for antifreeze & windshield fluid, for distances 50 - 100m
900 Series	2:1 ratio, 95L/min	Low (distance 50 - 100m) & medium (distance 15 - 50m) viscosity liquids, hydraulic fluid, gas oil, antifreeze (distance 50 - 100m), waste oil
500 Series	3:1 ratio, 20L/min	Low & medium viscosity liquids, hydraulic fluid, gas oil, antifreeze, waste oil, for distances 50 -100m
600 Series	3:1 ratio, 14L/min	Low & medium viscosity liquids, hydraulic fluid, gas oil, antifreeze, waste oil, for distances 50 -100m
650 Series	5:1 ratio, 18L/min	Low (distance 100 - 200m), Medium (distance 100 - 200m), High (distance 50 - 100m), viscosity liquids, hydraulic fluid, gas oil, antifreeze (distance 50 - 100m), waste oil. Also suitable for medium and high viscosity greases (distance <15m)
900 Series	5:1 ratio, 45L/min	Low (distance 100 - 200m, Medium (distance 100 - 200m), High (distance 50 - 100m) viscosity liquids, hydraulic fluid, gas oil, waste oil and gearbox oil
900 Series	7:1 ratio, 30L/min	Low (distance >200m), Medium (distance >200m), High (distance 100 - 200m) viscosity liquids, hydraulic fluid, gas oil, waste oil & gearbox oil
600 Series	50:1 ratio, 1500g/min	Medium & high viscosity greases (distance 50 - 100m)
700 Series	65:1 ratio, 1900g/min	Medium & high viscosity greases (distance >100m)
1200 Series	40:1 ratio, 10000g/min	Medium & high viscosity greases (distance >100m)

Air Operated Oil Pumps - Max Inlet Pressure 8bar





Various other pump units available on request

Air Operated Grease Pumps - Max Inlet Pressure 8bar

Series no:	Description	Specification
IMEX 15kg	50:1 ratio 1.5kg/min for 15kg drum	¼" air inlet ¾" outlet
IMEX 50kg	50:1 ratio 1.5kg/min for 15kg drum	¼" air inlet ¾" outlet
IMEX 180kg	50:1 ratio 1.5kg/min for 15kg drum	¼" air inlet ¾" outlet
RAASM 15kg	50:1 Ratio 1.5kg/min for 15kg drum	¼" air inlet ¾" outlet
	65:1 Ratio 1.9kg/min for 15kg drum	¼" air inlet ¾" outlet
	45:1 Ratio 4.5kg/min for 15kg drum	½" air inlet ½" outlet
RAASM 50kg	50:1 Ratio 1.5kg/min for 50kg drum	¼" air inlet ¾" outlet
	65:1 Ratio 1.9kg/min for 50kg drum	¼" air inlet ¾" outlet
RAASM 180kg	50:1 Ratio 1.5kg/min for 180kg drum	¼" air inlet %" outlet 65:1
	Ratio 1.9kg/min for 180kg drum ¾" ai	r inlet %" outlet 75:1 Ratio
	4.5kg/min for 180kg drum ½" air in	llet ½" outlet 40:1 Ratio
	10kg/min for 180kg drum $\frac{1}{2}$ " air inlet $\frac{1}{2}$	′2" outlet



Various other pump units available on request

Manual High Pressure Grease Pumps

GR. Hand Operated

- · High pressure, direct feed grease pump
- C/w 13kg drum and Rubber edged follower plate
- 1.5m high pressure outlet hose & 4 jaw connector
- Air operated version also available

GR. Foot Operated

- C/w 13kg Drum and Rubber edged follower plate
- 1.2m outlet hose & guick release female connector

G-Gun Grease Dispenser

- Two-stage self-priming pump delivers 3ml per stroke up to 600bar and copes with air pockets
- Pumps up to No2 NLGI consistency pumpable greases
- Follower plate only required for special conditions
- Foot-operated, convenient for one-man operation
- Pressure return valve and GCoupler saves grease, mess and also money





Pneumatic Mobile Trolleys for Oil & Grease

- Ideal for use in workshops, mining & automotive
- Buna N seals

Description

- Carbon Steel construction Cad. plated
- Supplied with 4m hose
- · Grease unit supplied with cover, follower plate, gun & swive
- Option with or without trolley & hose reel
- Max air inlet pressure 8bar

S600 - Pneumatic grease kit

S700 - Pneumatic grease kit

- Air pressure ratio from 50:1, 65:1 & 75:1 ratio for grease
- Available in drum sizes 15, 18, 50 & 180kg's forgrease
- 210L Oil Drum versions available with 1:1, 3:1 or 5:1 pump options
- · Oil unit supplied with/without hand held oil metered gun

ed	
ower plate, gun & swivel se reel	
75:1 ratio for grease 180kg's for grease th 1:1, 3:1 or 5:1 pump options d held oil metered gun	
Specification	
50:1 ratio flow 1500gr/min	
65:1 ration flow 1900gr/min	

PUMPS NEUMATIC • DIAPHRAGM

Raasm Single Operation Vehicle Brake & Clutch Bleeder

- Bleeding of vehicles and clutches by one person
- Air Operated either connected or energised
- Suitable for systems with braking systems and ABS
- Suitable for use on all major known brand vehicles
- Comes standard with common set of reservoir caps

Description	Specification
RM10805	5L Tank Capacity Brake bleeder with CAPS



DIAPHRAGM PUMPS

Diaphragm pumps (ratio 1:1) for transfer industrial fluids compatible with the materials of the pumps, made from die cast aluminium or moulding injected polypropylene, with high quality components, they ensure lasting and reliable operation even in extreme conditions.

Raasm 1" Diaphragm Pump - 170L/m

- Max working pressure 8bar
- Flow rate 170L/min @ 1.6m³/min (1200L/min) max air consumption
- Air inlet connections F 3/8" G inlet
- Fluid connections: F 1¼" G inlet and 1" G outlet



Raasm 2" Diaphragm Pump - 610L/m

- Max working pressure 8bar inlet
- Flow rate 610L/min @ 4m³/min max air consumption
- Air inlet connections F 3/4" G inlet
- Fluid connections: F 2 ½" G inlet and F 2" G outlet



Raasm ½" Diaphragm Pump - 60L/m

- Max working pressure 8bar inlet
- Flow rate 60L/min @ 0.5m³/min (400L/min) max air consumption
- Air inlet connections F ¾" G inlet
- Fluid connections: F ¾" (F1" G for drum) and F ½" G outlet



Rotary Drum Pump

- Compact version cast iron rotary action drum pump
- 1 piece suction pipe c/w mesh
- Capable of up to 25L/min
- 2" BSPM bung adaptor
- Available singly or in cartons of 5

				11
Description	Specification		FC.	Samuel Control
MS25	25L/min			
		/	Ì	

Hi Capacity Heavy Duty Piston Pump

- Capable of up to 75L/min/100 strokes
- Lightweight aluminium body with stainless liner
- Teflon shaft packing/nitrile seals. 1" BSPF inlet. 3/4" BSPF outlet
- Padlock facility prevents unauthorized use
- Double acting piston action pumps on both strokes
- Comprises of pump, telescopic suction pipe, 2.4m outlet hose & spout

Description	Specification
FR152	75L/min per 100 strokes





Pi Di 🚮 IP

Wing Pumps

- Semi rotary double acting
- Cast iron body with brassinternals
- Flanged inline threaded ports
- Note: Never mount horizontally

Specification	
½" 11L/min	
¾" 17L/min	
1" 22L/min	
1½" 52L/min	
	½" 11L/min ¾" 17L/min 1" 22L/min



DIAPHRAGM · HAND ·

Proflow Rotary Vane Pump

- Self priming rotary vane PD pump
- Modular Iron body c/w self lubricating vanes
- Internal by-pass valve, mechanical seal in Viton
- Temperature 150°C max 10bar pressure
- Option metal vanes, dual shaft version (65mm only), "T" suction strainer
- Base made to order, fitted with electrical motor, gearbox (where applicable)
- CAN BE COUPLED TO DIFFERENT MOTOR DRIVES, ELECTRICAL, HYDRAULIC, PTO, AIR etc.

Description	Specification
PYB-40	1½" flow140L/min
PYB-50	2" flow 300L/min
PYB-65	2½" flow500L/min
PYB-80	3" flow 1000L/min
PYB-100	4" flow 1800L/min
PYB-100	4" flow 1800L/min

V 95%





Battery Transfer Pumps

- Ideal for mounting into plant equipment, excavators etc
- Max. flow 40L/min. ¾" BSPF ports. Choose 12V or 24V
- Direct drive vane pumping unit with bypass valve
- Foot mounting plate. Weatherproof to IP54 for outdooruse
- C/w switch, carry handle, 2m long cable & crocclips
- Max. run time 30 mins

Description	Specification
Carry 12vdc	12V pump c/w switch 50L/min
Carry 24vdc	24V pump c/w switch 50L/min



Battery High Speed Transfer Pumps

- Ideal for mounting into plant equipment/excavators etc
- Max. flow 70L/min on 24V. 1" BSPF ports. Choose 12V or 24V
- Direct drive vane pumping unit with bypass valve
- Foot mounting plate
- Weatherproof to IP54 for outdoor use
- Max. run time 30 mins









Battery High Speed Transfer Bi-Pumps

- Max. flow 80L/min. Choose 12V or 24V
- 1"BSPF inlet & outlet flanges
- Piusi direct drive vane pumping unit with bypass valve
- Option Switch, 2m long battery cable & clips
- Weatherproof to IP54 for outdoor use
- Max. run time 30 mins
- Pump kit includes hoses/fittings & manual nozzle

Description	Specification
Bi Pump 12Vdc	12V pump only 80L/min
Bi Pump 24Vdc	24V pump only 80L/min

Battery Drum Mount Pump Kits (DC)

- Max. flow 50L/min. Empties 205 litre drum in approx 5 mins
- Aluminium manual nozzle with inlet swivel. Choose 12V or 24V
- 4m long delivery hose with robust swaged ends
- 2" BSPM drum adaptor, telescopic suction pipe & strainer
- Direct drive vane pumping unit with bypass valve
- 2m long battery cable & croc clips
- Switch, carry handle & nozzle holster
- Weatherproof to IP54 to outdoor use
- Max. run time 30 mins

Battery Portable Pump Kits

- Max. flow 50L/min. Empties 205 litre drum in approx 5 mins
- Aluminium manual nozzle with inlet swivel. Choose 12V or 24V
- 4m long delivery hose with robust swaged ends
- Direct drive vane pumping unit with bypass valve
- 2m long battery cable & croc clips
- Switch & carry handle
- Weatherproof to IP54 for outdoor use. Foot mounting plate
- Max. run time 30 mins

Description	Specification
225000	12V portable kit 50L/min
226000	24V portable kit 50L/min







Piusi AC"E" Series Diesel Transfer Pumps

- Pumping speeds 75 or 100L/min. 230V
- Direct drive, self priming, vane pumping units. 1" BSPF ports
- Switch & 2m long mains cable. Integral filter & bypass
- Weatherproof to IP55 for outdoor use
- Continuously rated motor with thermal cut out
- Also available in 380Vac

Description	Specification
E80	75L/min
E120	100L/min







Piusi AC Panther Diesel Transfer Pumps

- Pumping speeds 56, 68 or 72L/min. 230V
- Direct drive, self priming, vane pumping units. 1" BSPF ports
- Switch & 2m long mains cable. Integral filter & bypass
- Weatherproof to IP55 for outdoor use
- Continuously rated motor with thermal cut out
- Also available in 380Vac

Description	Specification
Panther 56	230V pump 56L/min
Panther 72	230V pump 72L/min





AC Diesel Drum Kit

- This kit of parts fits directly into a 2" socket, for use on 210L Drums & tanks up to 1.5m deep
- Comprises
 - Pump
- Option Flow meter
- Nozzle
- Nozzle holster

• 4m x 1" outlet hose

- Suction hose & foot valve
- Tank/pump connector
- · Option three or four digit flow meter and filter
- Available in various flow rate and voltage options





Battery Viscomat DC Pumps for Oil

- Max. flow 10L/min
- Direct drive gear pumping unit with bypass valve
- 2m long battery cable & croc clips. Max. run time 30mins
- Available in 12V and 24V versions
- Drum pump kit includes hoses/fittings & nozzle





AC Piusi Vane Pump for Oil

- Max. flow 25 50L/min
- Vane pump unit
- Switch & bypass valve
- Foot mounting plate. Weatherproof to IP55
- Max. suction lift 2.5m when used with non return valve
- Continuously rated motor with thermal cut out
- Also available in 380Vac

Description	Specification
Viscomat 70	25L/min @ 6bar
Viscomat 90	50L/min @ 5bar



AC Piusi Gear Pump for Oil

- Max. flow 14L/min between 12 25bar
- Gear pump unit
- Switch & bypass valve
- Foot mounting plate. Weatherproof to IP55
- · Continuously rated motor with thermal cut out
- Also available in 380Vac

Description	Specification
Viscomat 200	9L/min @ 12bar
Viscomat 230	14L/min @ 12bar
Viscomat 350	9L/min @ 25bar



Piusi Pitsop 12V Pump and Hose Reel Dispenser

- DC 12V dispensing pump
- Pump delivers 45L/min
- 10m x ¾" delivery hose on hose reel
- Filter for removing dirt particles and water from diesel
- 1" Automatic dispensing nozzle
- Sturdy metal supporting structure
- Cable with crocodile clamps

Description	Specification	
Piusi Pitstop 45	45L/min dispensing	



Filrite Heavy Duty 220Vac Flameproof pump

- Heavy duty self priming vane pump for direct drum or tank
- Switch & bypass valve
- Flow rate 76L/min (½hp motor)
- ATEX approved for use in hazardous areas
- Hose & nozzle included

Description	Specification
PEAC-701	220v 76L/m pump for 210L drum











Filrite Battery DC Flameproof Pump Heavy Duty

- Choose 12V or 24V
- Heavy duty vane pump for direct drum or tank mounting
- Max. flow rates 45-56L/min
- Switch & bypass valve
- 30min duty cycle with thermal cut out
- ATEX approved for use hazardous areas
- Option Flow meter can be fitted to pump











Piusi 12V DC and 220v drum type flame proof pump

- Sturdy and compact design, fittings for 210ltr drum mounting
- ATEX APPROVED for petrol, paraffin and diesel
- Cast iron body and self-priming pump
- Flanged components allow replacing quick and easy without sealant
- Flow rates of 50L/min
- Bypass, Thermal protection, non-return and PRV included
- 70L/min Water absorbing/Dirt Removal filter included
- 30 Minute run cycle
- Option Flow meter can be fitted to pump

Description	Specification	
F00372000	12V 50L/min Pump, hose, filter manual nozzle	
F00374000	220V Pump, hose, filter, manual nozzle	

Piusi 12V DC & AC 220V pump stand-alone flame proof pump

- Sturdy and compact design for 210ltr drum mounting OR foot mounting
- ATEX APPROVED for petrol, paraffin and diesel
- Cast iron body and self-priming pump
- Flow rates of 50L/min
- Bypass, Thermal protection, non-return and PRV included
- 70L/min Water absorbing / Dirt Removal filter included
- 30 Minute run cycle

Description	Specification
F00371000	Ex50 12V 50L/min PUMP ONLY
F00373000	EX50 220V 50L/min PUMP ONLY



ACCESSORIES

Pump Accessories

- Wall mounting bracket for oil air stub pumps
- Wide range of pump accessories available

Description	Specification
Air Services	Air filter regulator + Lubricator ¼",3/8", ½",¾",1",1½"2"
Various	Wall mounting bracket



Drip Tray for Oil Nozzles

- Modular drip tray
- Equipped with oil nozzle hook
- Removable drip tray
- · Ideal to fit with hose reels, for holding the nozzle in place
- Keeps the wall & floor clean & safe



- For use with air operated grease pumps
- Inlet connection 1/4" BSPF
- Supplied c/w rigid spout & flexible outlet hose with 4 jaw connector
- Option Z swivel

Description	Specification
Grease control gun	Grease control gun ¼"
Swivel	Z swivel ¼"
Straight	1/4"



Air Operated Grease Pump Accs.

 We supply 15kg, 50kg & 180kg air operated grease pump system kits from stock

Description	Specification
Drum cover	Drum cover for 15kg drum
Drum cover	Drum cover for 50kg drum
Drum cover	Drum cover for 180kg drum
Follower plate	Follower plate for 15kg drum
Follower plate	Follower plate for 50kg drum
Follower plate	Follower plate for 180kg drum



Trolleys for Grease Drums

Trolleys available for drums from 15kg-180kg and 210litre

Description	Specification
80035	For 20 - 60kg grease drums
80200	For 180 - 210L drums
80201	For 180 - 210L drums - heavy duty to hold hose reel



Why A Cim-Tek Filter?

The following points can all contribute to the contamination of good clean fuel supplied into bulk storage tanks.

RATE OF USAGE

The longer the fuel spends sitting in the tank it will build up contamination through condensation & microbiologic growth.

ABOVE OR BELOW GROUND TANKS

Condensation builds up when the tank breathes, i.e lets air in & out as fuel is used, replenished, & as the fuel shrinks & expands.

LOCATION OF TANK

An above ground tank sited in the sun will breathe more than a tank sited in a more sheltered location.

AGE OF THE TANK

The longer the tank has been in use, the greater the build up of internal silt & scale. Although this usually

collects out of harm's way at the bottom of the tank, deliveries to the tank stir it up.

FREQUENCY OF CLEANING

The more often the tank is cleaned out the less risk of contamination.

WEATHER TIGHTNESS OF TANKS

An offset fill pipe is much better than a direct manlid fill, but leaky vents, tank gauges & pipe joints can all let water in.

QUALITY OF FUEL PURCHASED

The fuel you dispense to your vehicles can only be as good as the fuel you buy. This can be easily controlled by buying from a reputable source.

Foot Valve & Strainer

- Combined foot valve & strainer
- Brass body with a steel strainer mesh
- Spring loaded valve poppet
- 1" BSPF connection 3/4",1/2"

∇









Fuel Filter - Water & Particle

- Removes water and dirt particles
- Replacement cartridges available
- Fits on outlet side only
- · Aluminium head with disposable spin on filter elements
- 1" BSPF inline ports
- Standard element 30micron (10micron available)
- Max. flow 70-100L/min, max. pressure 50psi (3.4bar)
- Kit consists of head & one element (30micron)

SSORI

Why A Cim-TekFilter?

- Contamination is rife in fuel storage tanks (caused by condensation, microbiological growth & sludge).
- These factors can cause engine down time (causing costly delays & expensive repair bills).
- Cim-Tek is a unique filter which absorbs water & particles or just particles (choose
- the version you require).
- Unlike ordinary bowl filters/traps these filters do not need regular manual draining to remain effective.
- When the filter starts to become full the flow rate will slow down (this is a sign that the filter needs replacing).
- Fits on the outlet side of fuel dispensers, choose gravity or pump, standard or high capacity versions.

Biodiesel filter - Water & Particle

- Removes water and dirt particles
- Replacement cartridges available
- Fits on outlet side only
- Aluminium head with disposable spin on filter elements
- 1" BSPF inlin ports
- Standard element 30micron (10micron available)
- Max. flow 70-100L/min, max. pressure 50psi (3.4bar)
- Kit consists of head & one element (30micron)

Fuel Filter - Particle Only

- Fits on outlet side only
- Aluminium filter head with disposable spin on filter elements
- 1" BSPF inline ports
- Filtration down to 10micron
- Max. flow 60-100L/min. Max. pressure 50psi (3.4bar)
- Kit consists of head & one element (10micron)
- Replacement cartridges available



Stainless Steel Hose Reel

- Open reel ideal for use in workshops, mining &industry
- 304 stainless construction Viton seal
- Self retracting. For use in harsh or clean environments
- Up to 30m x 1" hose optional models available
- Max. pressure 150 or 200bar (product specific)
- Option swivel base
- Never connect rigid pipe work into inlet







SE REELS

Painted Steel Open Hose Reel

- Open reel ideal for use in workshops, mining &industry
- Spring rewind. Heavy duty steel construction painted
- Choose hose length required. Fully adjustable hose stop
- Supplied bare reel Option c/w hose & flexible inlet hose
- Mounting kit for wall, ceiling, bench or floor mount
- Working pressure 150-600bar
- Option swivel base reel
- Never connect rigid pipe work into inlet





Cased Reel

- Ideal for use with air tools & for water dispensing in garages
- Spring rewind. Strong rigid plastic construction. Can be padlocked
- Supplied c/w hose 11m x ¼" BSPM ends & 1.5m flexible inlet hose
- Fully adjustable hose stop
- Max working pressure 290psi (20bar)
- Max temperature -20°C to +60°C
- Option available with wall support bracket

Description	Specification	
Air/Water hose reel	¾" x 11m hose	



HOSE REELS

HOSE REELS

Cased Reels

- · Cased reel ideal for use in workshops, mining & industry
- Spring rewind. Heavy duty steel construction painted
- Choose hose length required. Fully adjustable hose stop
- Supplied c/w hose & 500mm flexible inlet hose
- Working pressure 150-600bar (model dependent)
- Option swivel base reel
- Never connect rigid pipe work into inlet

Description	Specification	
Air/Water hose reel	½" x 15mhose	
Air/Water hose reel	³ /8" x 15m hose	



IMEX High Capacity Reel for Diesel

- Self retracting. Steel construction, powder coated finish
- True 1" fluid path
- Has full flow swivel inlet to help prevent flow restrictions
- Max. working pressure 300psi (20bar)
- Never connect rigid pipe work into inlet

ĺ	Description	Specification	
I	Carbon steel hose reel	With 8m x 1" hose	
ı	Carbon steel hose reel	With 15m x 1" hose	
	Carbon steel hose reel	No hose 1"F inlet	







IMEX Painted Steel Open Hose Reel

- Open reel ideal for use in workshops, mining &industry
- Spring rewind. Heavy duty steel construction painted
- Choose hose length required. Fully adjustable hose stop
- Mounting kit for wall, ceiling, bench or floor mount
- Working pressure 150 600bar
- Option swivel base reel
- · Never connect rigid pipe work into inlet





HOSE REELS

DRAINERS GRAVITY • SUCTION

Commercial Low Level Waste Oil Drainer



Engine oil can be drained under gravity into this unit. When full it can be wheeled to the bulk waste tank & unloaded using its own Integral air pump.

It features:

- 50 or 95L waste oil drainer with level gauge
- Large capacity drain bowl
- 1m discharge hose
- 1:1 air operated oil pump fitted to drainer on 95L version
- ¾" self seal oil coupling
- 2 fixed wheels, 2 castors & footbrake
- Option air filter regulator with water trap (air-frc) on 95L version



Commercial Pit Type Waste Oil Drainer



- Equipped with anti-splash screen which can be used as a support for draining oil filters
- Available in 65 and 110 litre capacity



Gravity Drainer

- Ideal for gravity draining of engine, gearbox & differential oils
- Used to drain oils from all motor vehicles on auto lifts or pits
- 13 litre collection bowl is height adjustable
- 65 80 and 90 litre tank capacity
- Equipped with level gauge
- Oversized funnel anti splash screen
- Removable tool tray
- Emptied by use of compressed air or suction pump



Combination Oil Suction Drainer

- Ideal to gravity drain oil or for use via the suction probes supplied
- Normally used in commercial vehicle applications for draining over 8 litres at a time
- 65, 80 and 90 litre capacity tank with level gauge
- 13 litre collection bowl capacity, height adjustable
- Supplied with a selection of suction probes
- Oversized funnel anti splash reen. Removable tool tray
- Empty the tank using compressed air or suction pump
- When using suction probes the oil must be hot, $70^{\circ}C 80^{\circ}C$



IMEX Gravity Drainer

- Ideal for gravity draining of engine, gearbox & differential oils
- Used to drain oils from all motor vehicles on auto lifts or pits
- 13 litre collection bowl is height adjustable
- 60 and 90 litre tank capacity
- Equipped with level gauge
- Removable tool tray
- Empty using compressed air or suction pump



Depuroil Filter & Transfer Unit



Depuroil is the ideal tool for decontaminating oil by removing suspended particles. The filtering unit is composed of a volumetric vane pump that extracts the oil to be purified, sending it through a high-filtering capacity cartridge filter that removes the impurities

- Suitable for use with oils up to SAE90
- Depuroil filter & 230V transfer pump, 25L/min
- Removes suspended particles to 10micron
- Portable c/w suction & outlet hose





DISPENSERS

MANUAL • AIR

Mobile Oil Dispensers

- Available in manual & air operated formats
- No continuous connection to air required
- 24 litre capacity
- Equipped with level gauge
- · Comes complete with anti-splash funnel

Description	Specification
Manual dispenser	24/65L capacity, level gauge, anti-splash funnel
Air operated dispenser	24/65L capacity, level gauge, anti-splash funnel

Piusi Mechanical Cube

- 230V self priming pump unit
- Nozzle operated off switch prevents motor damage
- Pumping speed 56L/min. Nozzle can belocked
- Meter accuracy of ±1%
- Weatherproof to IP55. Integral filter, bypass valve
- Continuously rated motor with thermal cut out
- 4m x 1" delivery hose & automatic nozzle
- Dimensions 341mm(height) x 342mm(width) x 451mm(depth)
- Option HO₂ and/or particulate filter

Description	Specification
Mechanical cube	230V 70L/min & pin code

Piusi Mechanical Cube 70

- Flow-rate up to 70L/min
- Counter Precision±1%
- Continuous Operation
- Noise less than 70dB Technical Features
- Self-supporting structure in stamped sheet metal with anti-corrosion treatment and paint finish for exterior use
- Self-priming vane pump with mechanical seal, equipped with bypass, installed on antivibrating supports
- Self-ventilated, IP55 induction motor, with thermal protection
- Suction filter to protect the pump
- Oscillating disk, volumetric, mechanical meter
- Nozzle holder contained in the structure, equipped with a pump start/stop lever
- Automatic nozzle with flexible tubing and swivel joint
- Prepared for a direct connection to the drum by means of a 2" quick coupling

















Piusi Self Service Diesel Pump

- Heavy duty pump, has a traditional robust cabinet
- Available in two versions, electronic control with magnetic keys for 80 users
 - the other for 120 users. Pump speed at 90L/min
- Lockable nozzle holster to prevent unauthorised use
- Meter Oval gear, accurate to ±0.5%
- Pumping unit Close coupled vane pump & integral filter
- Cabinet Suitable for above or below ground pipework
- Display LCD display with back light. Shows up to 999,9 litres, totaliser shows up to 999,999 litres
- · Standard equipment Automatic nozzle, 3m anti static hose
- Option Base drip tray & hose reel
- For use on above or below ground storage tanks (with foot valve)
- Records date & time of dispensing & amount of fuel taken
- Stores up to 200 transactions before downloading is required
- Option PC software, key reader & 10 keys
- Includes manager key that downloads information to the keyreader & software on the PC (no hard wire link between the pump & PC is required).
 Requires RS232 connection







SPENSERS

Piusi Mechanical K44 Self Service

The Self Service K44 models feature an easy to use, high precision mechanical meter that can be easily calibrated by the user

Technical Features

- Self-supporting structure in painted and treated plate metal
- Self-priming vane pump, equipped with bypass, installed on anti-vibration supports
- Induction motor, self-ventilated, IP55, with thermal protection
- Suction filter to protect the pump
- Absorption filter for eliminating the water from the dieselfuel
- · Oscillating disk, volumetric, mechanical meter
- Nozzle holder provided in the structure and equipped with a pump stop lever
- · Automatic nozzle with swivel joint and 4-metre flexible tubing
- Electric panel housed in the structure for connection to the mains and lowvoltage control of auxiliary components





SYSTEMS FLUID MANAGEMENT SYSTEMS

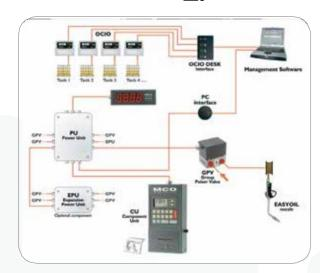
We offer efficient fuel management solutions that will significantly help you reduce your energy consumption and cut down on fuel expenditure through controls, over a period of time.

Piusi MCO Oil Management System

- Managing the dispensing of oil in the workshop environment
- Uses Microsoft Windows platform
- Updates tank oil inventory in multiple tanks and products
- Re-order level alarm for oil inventory
- Logs & stores in memory all loading /unloading transactions
- Organises jobs and dispensed oil by operator and/or job
- Limits access to oil by pre-authorised transactions
- Each module controls up to 12 reels
- Up to 900 users
- Hardware GPV valve & integral flow meter, 24Vdc
- Accuracy ±0.5% reed switch contact
- 150 micron strainer
- Option high flow dual channel controlvalve







Description	Specification
MCO management systems	220Vac keypad & power supply
GPV – Meter and valve	24vDC - 30L/min - 70bar
MCO expansion unit	For additional 4 bays
\	

Low Cost Fuel Management System

- A stand alone Fuel Management System for connecting to a pump
- Ideal for the small fleet users
- The (MCBOX), system is connected to the pump via the (K600/PM) pulse meter
- Option PC software, key reader & 10 keys (cube 70 pc)
 MC Box Control Panel Specification (MCBOX)
- Up to 80 users via pin or optional magnetic key
- Records date & time of dispensing & amount of fuel taken
- Stores up to 255 transactions before downloading is required
- Weatherproof for outdoor use
- Can limit fuel taken by use of the presetfacility
- Switched 230Vac pump motor output
- Additional accessories available seperately





Piusi OCIO Gauge







- Weatherproof unit to IP55 suitable for outside mounting
- Suits tanks up to 4m high (12ft), ½" M tank fitting for tank/tube
- Accuracy ±1%. Gauge has 2 internal holes for wall mount
- Gives continuous readout in litres, mm & %
- Readout can be sited up to 10m away from tank. (50m option)
- 1 gauge required pertank

The following details need setting up on site

- Tank type & dimensions
- Low & high levels with relay outputs. (display flashes on alarm)
- Options
 - PC Software & Interface (available on request) hard wire link to PC, choose 1 or 4 tank version, up to 1000m (1050 yards) away

Software shows:

- Volume in litres, mm & %. Alarm configuration, high & low
- Tank level history recorded at timed intervals
- Graph showing historical tank level records
- · Tank configuration, standard, cylindrical & cubic







Ocio - diesel	230V tank gauge for fuel	
Ocio - oil	230V tank gauge for oil	



LIQUIPTERMINAL EQUIPMENT

LOADING ARMS

- Bottom Loading Arms
- Top Loading Arms
- Vapour Recovery Arms
- Other Applications







SPOOLS AND HOSES

- Pipe Spools
- Coupler Spools
- Drop Hoses
- Drop Hose Covers

ISOLATING VALVES

- CVS110 Holdback Valve
- LBV450VGL Butterfly Valve



LIQUID COUPLERS

- APIRC Drybreak Couplers
- Bayonet Couplers



BALANCE MECHANISMS

- Velvet Touch MK2
- Velvet Touch MK3
- LBM800



LOADING EQUIPMENT

- APIDP100 API Drain Plug
- ILS400 Strainer
- Sightglasses





PARKING ADAPTORS

- PA200 API Parking Adaptor
- APIPA API Parking Adaptor
- PA100 API Parking Adaptor
- SPS100 Top Loading Arm Parking Adaptor
- VCFPA Vapour Coupler Parking Adaptor



LOADING COUPLERS

- API800 Automatic Couplers
- LA560 Top Loading Valve
- VCF500 Vapour Coupler
- VCF075W Vapour Coupler
- VCM450 Vapour Collection Adaptors



OVERFILL PROTECTION MONITORS

- RM140 Series Multi Channel Overfill Monitor
- PD500 Series Single Channel Overfill Monitor





MONITOR ACCESSORIES

- · GP100 Series Gantry Plug Assemblies
- JB100 Junction Box
- TPA4 Gantry Plug Parking Adaptor
- HTA Series Portable Testers



STORAGE TANK SYSTEMS

- Bottom Loading System
- Liquid Monitors



OVERFILL PROTECTION ACCESSORIES

- SMS102 Top Load Overfill
- SVR Vapour Cone
- Overfill Protection Sensors



SWIVELS

- VNS-A4 Straight Swivel
- VNC-A4VG CouplerSwivel
- VNI-A4VG Intermediate Swivel
- LCB4-1 Split Flange Base Swivel
- SJW Swivels
- SJF Swivels



OTHER ACCESSORIES

- VB100 Vacuum Breaker
- SD100 T-Deflector
- DB100 Drip Bucket
- VBS100-32 Proximity Sensor Holder



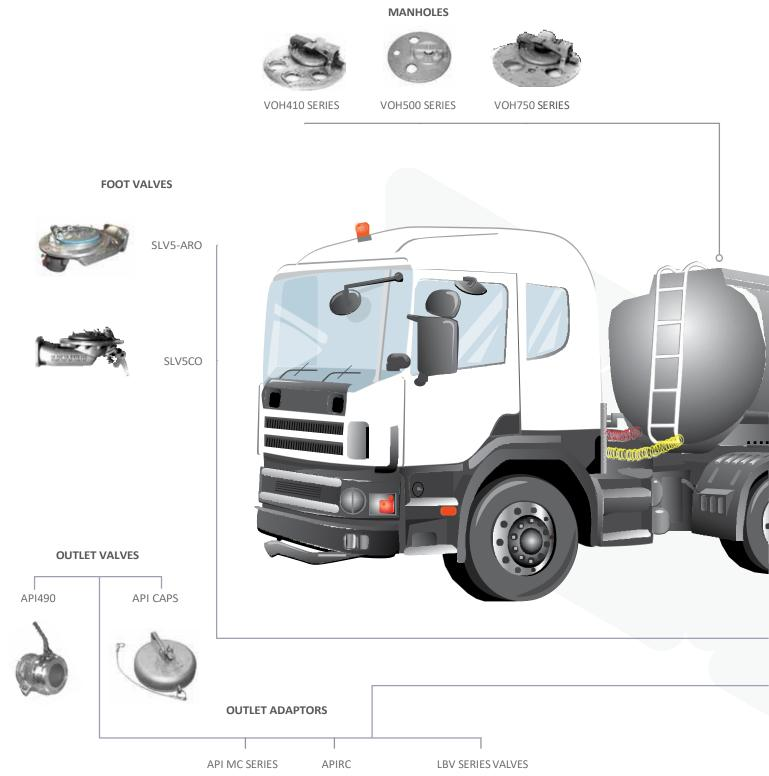
ELECTRONIC REGISTERS

DFV100 Electronic Register

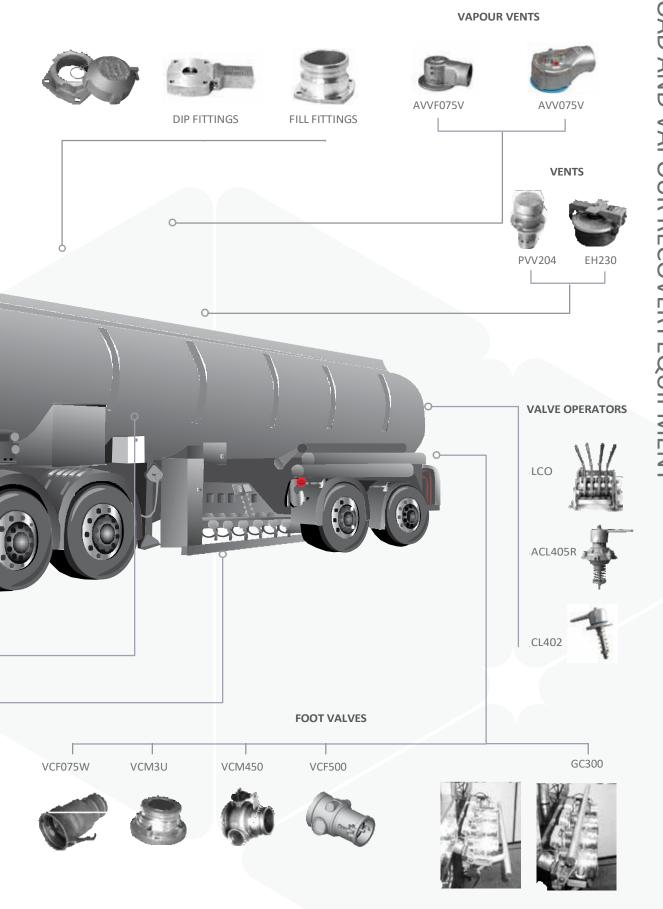


LIQUIP TANKER EQUIPMENT

VEHICLE SETUP



IM LOAD AND VAPOUR RECOVERY EQUIPMENT



NOTES

NOTES



Core Brands of Time Access & Automotive Systems



































HEAD OFFICE

JOHANNESBURG RANDBURG

TIME ACCESS AND AUTOMOTIVE SYSTEMS,
23 STEVENS ROAD, BLAIRGOWRIE,
RANDBURG,
South Africa

Tel: +27(0)11 326 4146 Fax: +27(0)11 781 4392 adriang@lantic.net www.t-a-s.co.za www.timeandautomotive.co.za

